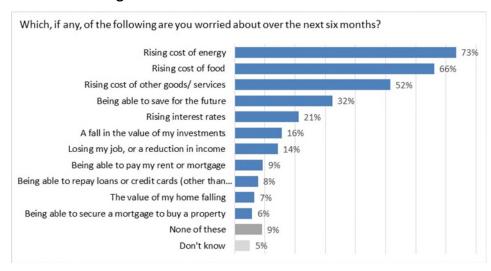
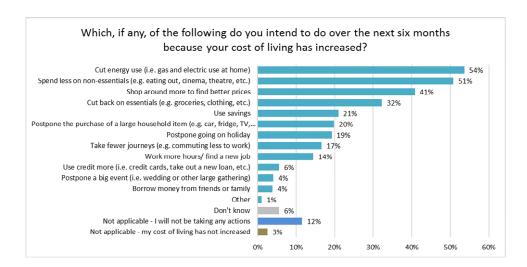


Appendix

Research Findings:

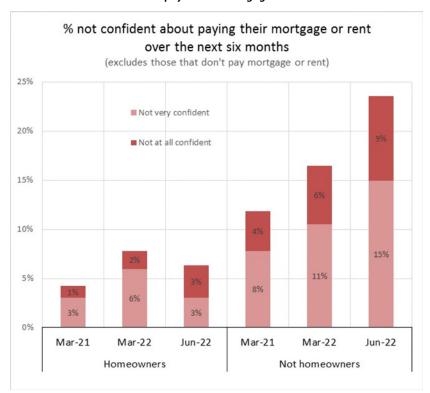




The proportion of people who are not confident about meeting their housing costs (mortgage or rent) has risen, but this has particularly been for people who don't currently own their own home:

| | Homeowners | | | Not homeowners | | | All respondents | | |
|-------------------------------------|------------|------------|------------|----------------|------------|------------|-----------------|------------|------------|
| % not confident | | | | | | | | | |
| | Mar- 21 | Mar- 22 | Jun- 22 | Mar- 21 | Mar- 22 | Jun- 22 | Mar- 21 | Mar- 22 | Jun- 22 |
| Not very confident | 3% | 6% | 3% | 8% | 11% | 15% | 5% | 8% | 9% |
| Not at all confident | 1% | 2% | 3% | 4% | 6% | 9% | 3% | 4% | 6% |
| Total: not very or at all confident | 4% | 8% | 6% | 12% | 16% | 24% | 8% | 12% | 14% |

N.B excludes those that do not pay rent or mortgage



Across different countries and regions, there are substantial differences in the %s that are not confident in paying their mortgage or rent:

| June 2022 data (excl those not paying mort/rent) | % not confident paying mortgage/rent | | | | |
|--|--------------------------------------|--|--|--|--|
| North East | 22% | | | | |
| West Midlands | 20% | | | | |
| South West | 20% | | | | |
| Scotland | 16% | | | | |
| East Midlands | 15% | | | | |
| East of England | 14% | | | | |
| South East | 13% | | | | |
| Yorkshire and the Humber | 12% | | | | |
| London | 12% | | | | |
| Wales | 11% | | | | |
| North West | 10% | | | | |